



2025 PROGRAM DIRECTOR MANUAL

DEAR PROGRAM DIRECTOR,

In this manual you will find the information that you need to plan a program at Lake Aurora.

The following pages contain

- Schedules
- Activity offerings
- Information needed to recruit your team
- Policies that all Volunteers need to understand and implement.

By using the project check-list, you canstay on top of the parts of program planning and the dates that they need to be completed by. This will help you alleviate last minute stress and help us be prepared for your program.

Our theme this summer is **Spark**, and it starts our next three-year progression around a campfire. Some of the most meaningful moments that happen at camp occur around a campfire. In scripture, there are many stories that align with this concept.

For the next three summers, we're going to focus on the campfire itself and how it can be a metaphor for our walk as Christians. The "Spark" that occurs when the soul stirs and we realize our need for the Savior is just like the small spark needed to start the fire.

I look forward to working with you this summer as we help the **Spark** of Jesus begin to burn in our camper's lives!

Yours in Christian Camping,

Jason



Teachings should focus on salvation and our need for a Savior.

The heart of the Gospel.





DUE DATE	DATE COMPLETED	PROJECT
4/15		If Desired - Sub theme Chosen for your program ('25 Camp theme = "SPARK")
4/15		Teaching emphasis chosen - Keeping in mind the 3 components: Bible study, Social Issue, Life Application that are needed every day.
4/30		Admin staff meets. Campus activities, music groups, special speakers, any diversion from recommended schedule need to be presented and approved by Jason before proceeding with further planning.
5/10		List of Workers completed (please see "Recruiting a Lakeside/Hillside Team") Pg.39-40
5/30		Job assignments to workers AND camp**
5/30		Mission chosen
3 weeks prior		Worker Training completed by all workers (Please ALL new and returning staff, read ONLINE focus series)
3 weeks prior		Teaching materials to teachers**
3 weeks prior		Screening materials to camp. See Page 41 Worship Leader's needs to camp
14 days prior		Training of volunteers completed
14 days prior 14 days prior		Special kitchen needs requested (This includes Ice Cream Parties and S'mores) will need to be sent to the camp Atten. Liz or email liz@LakeAurora.org
14 days prior		Activity Director's special equipment needs to camp

^{**} It is VITAL that **AS YOU CORRESPOND WITH YOUR WORKERS** on your program planning and training, please **"CC" Jason at jason@lakeaurora.org . Thank you!**

INDEX

1. PD Communication...5

- The Volunteer Program Director
- 2025 Program Directors/Schedule
- 2025 Camper Registration
- E-mail communication to/from Jason

2. Activities & Scheduling...9

- Checklist at Start of Program...10
- Sunday Check-in Schedule...11
- Lakeside Schedule...12
- Hillside Schedule...13
- Friday Closing and Check-Out...14
- Staffed Recreational Opportunities...15
- Small Group Activity Options...16
- Fishing at Lake Aurora^...17
- Official Carpetball Rules^...18
- Roller Racers...19
- Pedal Carts...20
- Capture the Flag Rules...21
- Ropes Course Progression...22
- Laser Tag...23
- Lakeside Activity Matrix...24
- Sample Matrix filled out...25
- Hillside Activity Matrix...26

3. Camp Forms...27

- Atmosphere Form...28
- High Five Contract...29
- Lakeside Worker Assignment Sheet...30
- Hillside Worker Assignment Sheet...31
- Decision Cards...32
- Check out for groups 456 and younger...33
- Food Service Request Form...34
- Housing Layouts...35-38
- Summer Camp Evaluation*
- Accident/Incident Report*
- Example of LACA Mission Check*
- Departure by Discipline*
- Early Departure of Camper*

4. Staffing/Screening...38

- Recruiting a Lakeside Team...39
- Recruiting a Hillside Team...40
- Online Volunteer Worker Paperwork...41*
 - 1. Affidavit of Good Moral Character*
 - 2. Account info for Fieldprint Services*
 - . Clearinghouse Applicant Request*
 - . Clearinghouse Privacy Policy
 - 3. Verified First Link Background Check*
 - 4. Online Volunteer Application
 Worker Briefing*

Personal worker Contract*

5. Protocols - Gender Issues

^{*}These items and forms can be found online at www.lakeaurora.org/summercamp under "Summer Camp - Summer Workers - Volunteer Staff" on the drop down menu on the summer camp page. (New website underconstruction so this location may change.)

^Also available in Addendum online.



SECTION 1:

PD COMMUNICATION

USE THIS SECTION TO ADD JASON'S COMMUNICATION TO YOU VIA PD NEWSLETTER

CREDITIALS OF THE VOLUNTEER PROGRAM DIRECTOR

Character and Experience

- 1) Must be an active member of a Christian Church/Church of Christ.
- 2) Must be considered to have high moral values and have the general respect of the Lake Aurora constituency to whom he is known.
- 3) Must have worked in at least one Lake Aurora summer camp.
- 4) Must have three years summer camp work experience with at least two of those years with supervisory or administrative experience.
- 5) Must have three years leadership, teaching or coaching experience within a church.
- 6) Must be 25 years of age or have a Bachelors Degree
- 7) Must participate annually in Lake Aurora's training and orientation program.

Staff Recruitment and Training

- 1) Responsible for recruiting the administrative team, the counselors, and other program workers.
- 2) Responsible for reviewing Volunteer Worker applications on each worker.
- 3) Responsible for seeing that each worker is adequately trained and familiar with all the information in the Focus Series/policies.
- 4) Should submit the names of all workers to the camp for review and verifying screening status.

Program Development and Operation

- 1) Program should be developed within the guidelines developed by the Board of Trustees and in consultation the Executive Summer Program Director.
- 2) Need to develop teaching strategies and materials.
- 3) Need to prepare a daily schedule within the guidelines of this manual.
- 4) He/She or their assistant are to be on campus at all time when campers are present.
- 5) Responsible for the conduct of their recruited workers.
- 6) Responsible for knowing and following the Lake Aurora policies.
- 7) Consult with the Executive Summer Camp Director in major disciplinary situations.
- 8) While the Executive Summer Camp Director has final authority, the Volunteer Program Director is generally in charge of the designated program that serves our owner/supporting churches as a whole.
- 9) Contact the Executive Summer Camp Director immediately in cases of emergency.

Basic Program Objectives

- 1) Values- the fruit of the Spirit (Gal. 5:22)
- 2) Holistic development of the camper (Luke 2:52)
- 3) Strong teaching on missions with an emphasis on personal involvement.
- 4) Every camper should be personally challenged to a closer walk with Christ.
- 5) Teach how to study the Bible, even with the camper is alone.
- 6) Help create within the camper the habit of having a personal devotional time.

L = Lakeside Campus2025 Camp Schedule **H** = Hillside Campus As of 01/09/255 LE = Life Expeditions**Lake Aurora Christian Camp** "Spark" SP = Special Program M We Th S Tu Fr Sa 26 27 29 May 25 28 30 31 **Special Touch Ministries - Campuswide** 5 Omega Training 10am --4 pm Georgianna (160) 9am Aquatics (40) 4 pm ----- Richards - Hillside -WHOLE --- Garland ---8 12 10 ------ Fitzgerald/Spencer ------ 10am | 10:30 -L123a (75)-Littiken-4 pm L456a (160) -Big M.A.C. ---------- Fell -----WHOLE LE 456 Voice in the Wilderness -------Garland------ 10am - Whole -- 4pm 17 15 16 18 19 20 21 Robinson (CCW) --L567 (64) 2 pm H345a (64) Tompkins/Blair -----10am | 23 22 25 26 27 CW678a (224) ----- Palmer/Mehlenbacher 2 pm LE Spiritual Survival -----Garland----4pm 29 3 30 1 L234 (160) ----- J. Mehlenbacher---10 am Camp Friendship ----- Meeks ----- 2 pm 6 10 11 CW912 (224) ---- Palmer ---2 pm LE 7-9a Canoe Peace Trip------Garland------ 10am 13 14 15 17 18 19 L678a (160) ----- Mocherman/Prater ----- Free --LE8-10 Canoe Peace Trip------Garland----24 ----- 10am | 10:30 - L123b(75) - Haskett - 4 pm L456 (160) Haskett -Volleyball Special ----- Johnson ----- 10am ----- Garland -----2 31 30 L678b (160) -Merrill - 2 pm H345b (64)-- Williams --3 8 3C Retreat (160) ---Sandhill Retreat (80) -

7



SECTION 2:

ACTIVITIES // SCHEDULING

SOME FORMS AVAILABLE ONLINE WITH THE 'ADDENDUM'



Program Checklist at Start of Program

Items discussed at the Program Director meeting with Jason at Sunday dinner.

Please complete the blanks and bring with you to the meeting.

Hillside 5:00pm - Worker Briefing Lakeside 6:00pm - Worker Briefing Campuswide 5:00 - Scrub Oak

Program Director:

- Program Director Reports and List of Workers
- Daily schedule or copy of camper program book

 Verify Food Service Requests
Campfire Volunteer:
Lights each campfire for program (built by LA staff)
Emergency Driver:
• Vehicle:
• Fire Drill set for: Monday after lunch
Mission Emphasis:
• Mail Call Arrangements: Counselor delivered or mail call

- E-mail directly to counselor groups
- Volunteers' Paper work

Chaplain:

• Clip board case containing....

Focus #5 on Spiritual Counseling and Baptism protocol **Decision Cards** Pens

• Bibles Available

Activity Director:

- Location of recreation equipment
- How to choose activities and fill out matrix
- Collection of counselor group requests
- Evening Activities.... (i.e. Faculty hunt, talent night, etc)

Sunday			
Monday			
Tuesday			
Wednesday			
Thursday			



Sunday Check in Schedule for afternoon check ins

Program staff on campus by 3:30, Check in starts at 4 pm, Regular check in (balance due, any other info needed) at office.

1:30 pm Permanent Lake Aurora Staff arrive

2:30 Permanent Staff, Omegas, Alphas meeting in Community Room off of Dining Hall

3:30 Program Director and their staff meet (This is an important way to get everyone on

the same page! Meeting Spaces - Lakeside-Chapel, Hillside-James/John)

Health screening for all staff at this time.

4:00- 5:00 CHECK IN TIME -- Counselors greet parents and campers at

HOUSING units and help them feel welcome - DO NOT leave area until your units housing is confirmed by Omega staff after 5 pm.

- Express: go directly to Housing assignments
 All others go to MINISTRY CENTER (office)
- Campers Grades 2,3,4 through 6,7,8 take swim tests Monday at their first swim period.

See what's next

5:00	Both campuses, stay in housings until checked by LA staff member then							
	Lakeside	Hillside						
5-5:45		REQUIRED Worker Briefing for Hillside						
	'Get to know you' Activity for campers/counsel-	workers in James/John "Studio Sea". Camper						
	ors	will have orientation in James/John.						
6:00	REQUIRED Worker Briefing for Lakeside work-							
	ers with Jason in Studio B in Chapel. Campers in	Hillside Dinner						
	Chapel for orientation.							
7:00								
	Lakeside Dinner	'Get to know you' Activity for campers/coun-						
		selors						

Canteen 1st night canteen free - Both campuses in respective Steel Tent

11:00 Lights Out - No noisy outdoor activities after this time in consideration of neighbors

and other consecutive programming.

Programs beginning in mornings will have a one hour check in process and will then be given to program staff to begin their program. We will have a condensed version of orientation rules and check housing sheets.



2025 Camp Schedule

Lakeside Campus Programs serving grades 9 and younger for 5 & 6 day programs. Exceptions to this schedule should be negotiated by May 30th.

NOTE: Not all hours of the day are accounted for. Use your discretion for those times.

6:45 am ??	Morning Dip (Alternate Girls days/Boys days less than 10 campers: not availar Personal Devotions (Teach how to have personal devotions and then give opport addition to "Omega Led Devotions". Can be put at some other time	tunity to practice, this should be in
7:45-8:15	Breakfast (Remember Hillside eats at 8:30 am) Monday - Group Photo on hill	
9 - 9:30	Omega Lead Devotions for campers - Chapel (Your staff meets in Studio B)	
9:45	Period 1> (See Options)	
10:45	Period 2> (" ")	NOTES
12:00-12:30	Lunch	1. The hour time frame allows
12:30-2pm	Program Option (PD to plan - i.e. Chapel, Activity, Rest time, etc.)	for transition from one activity to another. i.e. Counselors should
2:00 pm 3:00 4:00	Period 4 (See Options) Canteen Open for all programs 2-4 pm (Periods 4 & 5) Period 5 > (" ") Coordinate groups using the canteen in conjunction with other activity options. Canteen is not a 'stand alone' activity.	end an activity in time to transition and be at the next activity period at its start time. (10 min)
5:30-6:15 6:30	Dinner Period 8 (No Omega led activities available)	2. Normally, classes should take advantage of outdoor meeting areas.
?	Vespers (Optional outdoor worship area available) Evening Activity	3. Plan "B's, C's & D's" are needed in case of rain .
? (8:30/9 pm) ? ?	Canteen (For Lakeside, need to be <i>finished no later than 9:30 pm</i>) Campfire Lights out should be adjusted so that campers are able to get adequate Lights out - sleep (at least 8 hours) to function in a camp environment.	4. Activities may be able to be scheduled at times other than noted with advanced coordina-

	Critical Component	Objective	Special Instructions		
	Chapel	Worship and education	Teach missions or combine with social issues or life application.		
LY basis:	Small group Bible study	To familiarize them with the Bible and show them that they can study the Bible on their own	Make sure each camper is holding a Bible. Please let your program support know if you need extra Bibles for campers. Study directly from the Bible so they know how to use the Bible when they go home.		
that every camper should experience on a DAILY basis:	Social issues	To make Biblical teaching relevant to today's issues	Select issues that are age appropriate. Teach biblical truth, not opinions. Allow for good discussion. Can be action based, i.e., team building, service project, etc. Could bring in outside presenter. Avoid views that do not have consensus within the church.		
<mark>kperienc</mark>	Life Application	How to apply biblical principles or gifts to my home situation.	They need to know how to act like a Christian when they go home. How they fit into the church, how they help others, how they serve God at School, etc.		
onld ex	Swimming	Camper enjoyment	The camper probably came to have fun, help make that happen. Every camper <i>MUST</i> have an opportunity to swim each day.		
Į.	Canteen	Refreshment break	Make sure to schedule it into each afternoon.		
ry camper s	Vespers	A time to worship and hear a gospel presentation	This is the time to help them think seriously about their relationship to Christ. It should involve an age appropriate sermon. This is the time to challenge the camper to make those public decisions that help him acknowledge God before his peers.		
that eve	Campfire	An end of the day reflection	Take the campers to a special place to help them process the events and teaching of the day. Should include devotional singing and inspirational thoughts. Light your own fires.		
	Meals	Physical nourishment	Make mealtime a good experience. Encourage each camper to eat and drink something. Arriv on time and leave on time for shift eating.		

NOTES

- 1. The **hour time frame** allows for transition from one activity to another. i.e. Counselors should end an activity in time to transition and be at the next activity period at its start time. (10 min)
- 2. Normally, classes should take advantage of outdoor meeting areas.
- 3. Plan "B's, C's & D's" are needed in case of rain.
- 4. Activities may be able to be scheduled at times other than noted with advanced coordination.
- 5. Devotion time will be run by Omega staff and will be after breakfast so you and your entire staff can meet (9-9:30am in Chapel).

*Note - An optional 2 hour block is available for campuswide programs, this will include the waterfront & high ropes only. Swimming, iceberg, blob, Kando Kevin, game room, & powerboats will be open to everyone at the waterfront. No powerboats will need to be scheduled during the rest of the day. Please see "Block Schedule Matrix" if choosing this option.



Critical Components

Critical Components that every camper should experience on a DAILY basis:

2025 Camp Schedule

Hillside Campus Programs serving campers for 5 & 6 day programs. **Exceptions** to this schedule should be negotiated by **May 30th.**

NOTE: Not all hours of the day are accounted for. Use your discretion for those times.

??	Personal Devotions (Teach how to have personal devotions and then give opportunity to practice, this							
	can be put at some other time of the day)							
	0 7 17 4 7 0 7 1 7 1 0 0 1 0 1 0							

7:45-8:15 Omega Led Devotions - James & John - Your staff meets in Studio Sea

8:30-9:15 am **Breakfast**

9:45 Chapel

10:45 Period 2 (See Options) 11:45 Period 3 (" ")

12:45-1:15 pm Lunch

Program Option Time (PD to Plan - i.e. Chapel, Activity, Rest time, etc.)

2:00 Period 4 - (Swim - 1st day of program swim tests @ 1:45)

3:00 Period 5 - Canteen in conjunction w/ activity ("Zebedee's" Snacks
4:00 Period 6 - (See Options) ("Zebedee's" Snacks
operated by LA staff)

5:00 **Period** 7 - (" ")

6:30-7:15 pm Dinner

? Vespers

? Evening Activity

? (8:30/9 pm) Canteen (Need to be finished no later than 9:30 pm)

Campfire Lights out should be adjusted so that campers are able to get adequate sleep (at least 8 hours) to function in a camp environment.

Critical Component	Objective	Special Instructions	
Chapel	Worship and education	Teach missions or combine with social issues or life application.	
Small group Bible study	To familiarize them with the Bible and show them that they can study the Bible on their own	Make sure each camper is holding a Bible. Please let your program support know if you need extra Bibles for campers. Study directly from the Bible so they know how to use the Bible when they go home.	
Social issues	To make Biblical teaching relevant to today's issues Select issues that are age appropriate. To biblical truth, not opinions. Allow for go discussion. Can be action based, i.e., tea building, service project, etc. Could brir outside presenter. Avoid views that do no consensus within the church.		
Life Application	How to apply biblical principles or gifts to my home situation.	They need to know how to act like a Christian when they go home. How they fit into the church, how they help others, how they serve God at School, etc.	
Swimming	Camper enjoyment	The camper probably came to have fun, help make that happen. Every camper <i>MUST</i> have an opportunity to swim each day.	
Canteen	Refreshment break	Make sure to schedule it into each afternoon.	
Vespers	A time to worship and hear a gospel presentation	This is the time to help them think seriously about their relationship to Christ. It should involve an age appropriate sermon. This is the time to challenge the camper to make those public decisions that help him acknowledge God before his peers.	
Campfire	An end of the day reflection	Take the campers to a special place to help them process the events and teaching of the day Should include devotional singing and inspirational thoughts. Light your own fires.	
Meals	Physical nourishment	Make mealtime a good experience. Encourage each camper to eat and drink something. Arrive on time and leave on time for shift eating.	

NOTES

- 1. The **hour time frame** allows for transition from one activity to another. i.e. Counselors should **end an activity in time to transition** and be at the next activity period at its start time. (10 min)
- 2. Normally, classes should take advantage of outdoor meeting areas.
- 3. Plan "B's, C's & D's" are needed in case of rain.
- 4. Activities may be able to be scheduled at times other than noted with *advanced coordination*.
- 5. Devotion time will be run by Omega staff and will be before breakfast so you and your entire staff can meet (7:45-8:15am).



Friday Program Closing & Check Out for 6 day programs

Objectives:

- Process the "camp experience"
- Campers depart with great attitudes
- Campers/staff have an opportunity to debrief (share what they learned, decisions, memories, compliments).
- Campers have an opportunity to celebrate the Lord and what He did through the program.
- Campers receive a final challenge to apply what they have learned as they return to "real life."
- Campers/staff have a planned opportunity to exchange addresses, autographs, e-mail, etc. and say good-bye.
- Parents experience an orderly pickup rather than chaos.
- Parents gain a concept of the program's major themes, so they have a basis for conversation with their campers
- Campers leave behind a clean campus.

		Lakeside			Hillside
ľ	7:45-8:15	Breakfast		7:45-8:15	Personal Reflection/Counselor led devotions
İ	8:30-9:00	Personal Reflection/Counselor led devotions	l i		 Journaling/ Letter to self sent in December
İ	9:00-9:45	•Journaling/ Letter to self sent in Dec. Morning Chapel - "Salute" to campers		0.00	Breakfast
İ	9.00-9.43	•Awards/Compliments		9:15-10:00	Morning Chapel - "Salute" to campers
İ		Program Staff encourage and praise	l i		•Awards/Compliments
į	1	(affirmation) campers from week's events	j		 Program Staff encourage and praise (affirmation) campers from week's events
	1	• Staff Skit	ebriefing		• Staff Skit
≣		• Testimonies	l fi		• Testimonies
ב	10:00-10:45	Waterfront Blitz	e.	10:00-10:30	
		All camp swimming, blob,	<u> </u>	10.00 10.50	Campus tasks assigned by housing unit
\exists		Iceberg	9	11:00-11:45	Waterfront Blitz
7	11:00-11:45	Pack Cabins			All camp swimming, blob,
7		Move all belonings to back porches			Iceberg
l	11:45-12:15	Lunch		12:00-12:30	
İ					 Move all belongings to front porches
İ	12:15-12:45	Campus cleanup	l i	12:30-1:00	Lunch
İ	10 45 1 45	Campus tasks assigned by housing unit	l i		
İ	12:45-1:45	Closing Chapel	l i	1:00-2:00	Closing Chapel
İ		Challenge by speaker Summary of major program themes	l i		•Challenge by speaker
İ		•Memory montage of slides or video to music (we have	!		•Summary of major program themes
i		pictures from web page	i		•Memory montage of slides or video to music (we
		Distribute bank money	١.		have pictures from web page
ŗ		• Worship celebration	l i		Distribute bank money Worship celebration
l		•Camper/staff testimonies	Piv Piv		•Camper/staff testimonies
່າເ	*2:00*	Baptisms/Dismissal		*2:00*	Baptisms/Dismissal
		T-shirt shoppe open	-5		Hillside T-Shirt Shoppe Open
			Closin		11 1
2		nes accounted for.		* Not all tim	es accounted for.
)	0 1	orayer circle should be included at some point in the		** Closing p	rayer circle should be included at some point in
Ī	afternoon.		!	the afternoor	1.
ĺ					

Note to Program Directors...

These are *suggestions* for planning a quality closing that ends at 2:00 pm Friday afternoon. Thursday closings will need to begin their process on Wednesday evening. It is **intended to provide concept guidelines** rather than a strict policy-- your program has the latitude to plan a day that will work for your campers. (Meal times/waterfront/ending are the only definite time frames.)

Logistics & Staffing

Lake Aurora Staffed Recreational Opportunities Attention Program Directors & Activity Directors:

PLEASE NOTE: Your program is not limited to these activities; these are just the ones Lake Aurora staffs with Omegas. See optional small group activities page for additional activity ideas.

1	Large August (Swimming	Power Boating	Boating	Archery	Leather craft	Activity Center	Stronghold Adventures	Pedal Carts
	Appropriate for:	All Programs	456 & older (Swimmers)	Programs (swimmers)	All programs	All programs	456 and younger	See Ropes Usage Chart	678 and younger
	Notes:	Includes blob, lily pad & iceberg as individual options for 456 & older. Your program can designate days as "guys blob, girls iceberg", etc. Or just leave it open. Iceberg only available to L345.	Based at the Lakeside boat dock. Campers each get a turn on the banana. 789 begins with tube option and 1012 kneeboard. Departs directly from the dock.	At Pt Aurora near the din- ing hall. Free choice of canoes & paddle boats with funyaks available for 456 & older. (An adult must be in each vessel for 345 & younger.) No boats for grades 1-3	Located on the trail to the din- ing hall.	Basic craft is no charge; extra items purchased for .75-\$5 on canteen card/bank. Best for one group or two smaller groups.	Located on the north side of campus at the shop. In- cludes hands on activities for younger campers	Progression available beginning with 567 and older. Team Low Ropes Challenge Course. High School progresses to 30' Climbing Tower/ Zip line, Giant Swing, Canopy High Ropes. See Ropes Progression	Located in the parking lot between the Ministry Center and Golden Bough. 678 programs and younger. Campers will race one another around the course in a pedal cart grand prix.
	LACA Provides:	Lifeguards Gate Attendant	Boat Driver Lifeguard	Lifeguards	Archery Instructor	Leather Craft instructor	Counselor Led	1-2 Facilitators	1 Facilitator
	Your program provides	Blob Tower, Glacier & Iceberg Assists (3)	Adult to supervise boat dock (1)	Adult on the water for 456 & younger (1)	Counselor to supervise each group	No program staff required	Counselor or program staff to supervise	Depending on choices At least one counselor/adult	Counselor/ adult
	Each group is scheduled:	Every day 1x Optional am (Lakeside)	Once during the program	Up to 2x during a program	Up to 1x during the program	Up to 1x during the program	Up to 1x during a program	Up to 1x during a program	Up to 1x during a program
	Maximum # of counselor groups per activity	Up to 7-8 counselor groups (Max - 64 campers)	1-2 counselor groups (8-16 campers)	Up to 5 counselor groups (40 campers)	1-2 counselor groups (8-16 campers)	1-2 counselor groups (8-16 campers)	1-2 counselor groups (8-16 campers)	1-2 counselor groups (8-16 campers)	1-2 counselor groups (8-16 camp- ers)

Staffed Activity Opportunities - 2025

	Swim	Powerboat	Boat	Archery	Leather Crafts	Pedal Carts	Activity Center
Period 1 9:45	X	Lakeside	Lakeside	Lakeside	X	Xo	Counselor Led
Period 2 10:45	Lakeside	Lakeside	X	Lakeside	Lakeside	N Deside	Counselor Led
Period 3 11:45	\mathbf{X}	X	Hillside	Hillside	Cthits	Hillside	Counselor Led
Period 4 2:00	Hillside	X	Lakeside		Lakeside	X	Counselor Led
Period 5 3:00	Lakeside	X	12/4/1/6	Lakeside	X	X	Counselor Led
Period 6 4:00	Lakeside	Lakeside	X	X	X	Lakeside	Counselor Led
Period 7 5:00	\mathbf{X}	lillside	Hillside	Hillside	X	Hillside	Counselor Led
Max Number of Counselor Groups	10	3	4	2	2	2	2

Please note - Lake Aurora can support up to three staffed activities per day per counselor group (swim plus two). At least one of the three should be non-waterfront. The other activity periods include classes and any other counselor-led activities or classes staffed by your program. Note that Hillside uses Activity Periods #2-#7. Lakeside uses Periods #1 & 2, 4-6, & 8.

Activity Center – This is located in the shop compound on the far north end of the campus. This center is geared towards younger campers, 456 and under. It is counselor led and the counselor is responsible for cleaning up the activities when finished



Small Group Activity Options

Options Staffed by Lake Aurora (Omegas):

For details, capacity, and scheduling information see the "Lake Aurora Staffed Opportunities" page.

Swimming (1x a day, every day) Target Sports (Archery/Sling-shots) Ropes Course*

Power Boating Leather craft Service project**

Boating Pedal Carts NEW Nature/Activity Center

Options Staffed by Your Program (Counselors or Others):

Equipment for these activities is available from the camp; see your Prog Support person or Jason, S.C. Dir.

Traditional Team Sports:

Basketball Soccer Kickball Chicago ball (16"softball) Sand Volleyball Football

Other Team Sports:

Capture the flag - rules & equipment available for an awesome variation played on the soccer field or "Oasis" field using fun noodles, multiple flags, bases (2-4 counselor groups)

Ultimate Frisbee - similar to soccer played with frisbees

Kick Ball or Softball - equipment available in equipment storage (bats and balls only - no gloves)

Dodge Ball - nets can be put on steel tents but will inhibit other options

Options for an individual Counselor Group:

Corn Hole - 4 sets available. Activity Director responsible for making sure it is protected from rain.

Game room - carpetball, table games (counselor must be present)

Ga-Ga Ball - Located under steel tent on Lakeside or at Oasis on Hillside.

Hillside Steel Tent- Hillside game area including carpetball, ping pong, tether ball

18 Hole Disc Golf - 1st & 10th tee off of brick patio of Dining Hall. Map and discs available upon request.

Nature Scavenger Hunt - prepared search lists available or design your own; please allow review of items list by camp staff

Pickle Ball - Net, four paddles/balls lines (Lines on Lakeside Steel tent floor. Inhibits other play)

Roller Racers - "3,4,5 grades" and younger - available for games or free play

Sidewalk chalk - chalk available; please draw on uncovered sidewalks (rain will wash away)

Spike Ball - 2 sets available

Four Square - Lakeside under steel tent; Hillside on slab marked off with chalk

Fishing - As a group, it is 'cane poles' & needs to be scheduled. Individuals work out times with counselor. Please see program support Omega to set up time and location.

Also available - jump ropes, Velcro tag vests, beach paddle ball.

Activity Directors may bring additional small group activities & add to this list.....

*Ropes Courses - Not available in all programs. See Ropes Course Progression for availability and staffing.

**Service Projects - Please consider scheduling each counselor group for a service project around the camp at least once during your program. We provide tools and materials to get you started; you provide an adult to supervise and motivate. Some programs help coordinate a specific project before their program begins. Please *contact Steve* at the camp at least two (2) weeks before your program to schedule a service project. Steve@lakeaurora.org



Lake Aurora keeps from 6 to 10 cane poles at the entrance of the Farquahr Deck. Extra hooks, line, and floats are kept inside Pt Aurora. Please be sure they are put back in holders and report any repairs needed to Program Support.

Location

Fishing can take place from the Farquar Deck, the power boat docks or from boats. Fishing is NOT allowed in the swimming area or from the swim docks. Campers who wade to fish must be accompanied by an adult trained in water rescue techniques, and not enter water deeper than their waist.

Staffing

Lake Aurora does NOT provide staff for fishing supervision or set up.

Fishing does require supervision, and each program will need to supply their own supervisor. It is suggested that the supervisor be someone who enjoys fishing, is able to bait hooks, and is able to coach technique. It works best if the same person does the supervising throughout the entire program, so they can keep the equipment repaired and ready for use.

Bait

Lake Aurora does NOT provide live bait, but may be able to provide bread. Live bait can be purchased in town and is the responsibility of each program.



Caution

- > Hooks are dangerous, so please provide firm and constant supervision.
- ➤ Water can be hazardous, so please keep those fishing safe. Campers fishing from boats must wear life jackets.



Official Tournament Rules of Carpetball

Set Up

- 1. 2 players one at each end of table
- 2. Place 5 balls at each end of table in operation.
- 3. White cue ball is to throw to opposite end.



Rules of Play

- 1. Scratch of any ball will result in automatic loss of game.
- 2. In case of tie each player returns one ball to center spot for playoff. This will continue until one player is eliminated.
- 3. A complete game shall consist of an equal number of throws by each player.
- 4. Each player must throw the cue ball from inside the throwing box.
- 5. No player will be allowed to move his carpetballs to improve his throw.
- 6. No carpetball shall be reset except those knocked outside of the

Elimination

- 1. Breakdown for team champion is done by single elimination.
- 2. Breakdown for camp champion is best two out of three.
- 3. Campers only are eligible for games.

Definitions

THROW: anytime a cue ball leaves the hand of a player

STRIKE: anytime the carpetball is legally knocked into the pocket and remains in said pocket

SCRATCH: whenever the cue ball or carpetball leaves the table

Roller Racers available for 2,3,4 grade through 3,4,5 grades only

Roller Racer Games

Roller Tag: The game is played the same way as regular tag, except that each player is riding a roller racer while playing!

Roller Polo: This game is played like floor hockey, but using shorter sticks and a small ball. Each player must remain seated

<u>Ultimate Roller Frisbee</u>: A Frisbee (or Nerf football) is advanced by throwing it to the other team members. The player holding the Frisbee Cannot advance on his/her own—they must come to a stop after each Catch and then advance it by throwing it to another team member. It is okay to throw either forward or backward, as long as it is Caught.

The goal is to cross a touchdown line without letting the Frisbee touch the ground or be intercepted by the other team. If the Frisbee is ever dropped, it automatically goes to the other team.

Obstacle Course: Requires one Roller Racer for each team of players. Create an obstacle course using cones, fun-noodles or other objects to weave around. Time the course for extra fun!

Roller Races: Use the Roller Racer to race other players, get creative and try passing off a ball, or "push" races that require two people per Roller Racer.

Pedal Go-Karts

TRACK RULES AND SUGGESTIONS

Kids and adults love to ride the karts, they love the wind in their hair and to feel free! Rules should focus on safety and keeping riders free to have fun! If possible use positive words and focus on what participants CAN do instead of what they CAN'T. Since children (and adults) can only remember a couple of things at a time - limit rules to the most important.

RULE SUGGESTIONS

Use all or choose a couple you believe to be the most important:

- ★ Drive Safely!
- ★ Have Fun!
- ★ Ride when track attendant is present
- ★ Ride on track to which you meet height requirement
- ★ Stay on your kart while on the track if you need help call the attendant
- ★ Ride in the same direction as other riders
- ★ No bumping
- ★ In order to keep all riders safe, riders who violate any rule should be removed from the track

We suggest that an attendant verify that each rider knows how to and is able to stop

Staffing:

This is an Omega-led activity for instruction. Counselors are needed to stay with their group as it is the counselor's responsibility to ensure safety measures are followed. May modify lap number for safety reasons per age group.

Age Requirements: This activity is available for 6,7,8 grades and younger. Size and weight of camp may limit participation. There are two different size carts. One for smaller/younger campers and one for older campers.

Safety:

Counselors must be present and in control at all times.

Helmets are required for play

A horn blow or whistle may be used to get riders attention to get on/off the karts



CAPTURE THE FLAG LAKE AURORA STYLE

GET ALL TWELVE PIECES OF GOLD on your side of the line to win!

DROP YOUR BOPPER before you cross the line to steal gold.

CAPTURE PEOPLE by tagging them with your bopper when they step onto your side of the line.

GO TO JAIL when you are captured. Put your hands up so you won't get bopped unnecessarily. Wait at the jail until you get rescued!

GET RESCUED FROM JAIL when someone on your team comes and tags you without being caught. Everyone touching jail goes free. Yes, you can form human chains as long as one end is touching the jail.

GET A FREE WALK BACK FROM JAIL for the rescuer and the rescued people. Put your hands up so you don't get bopped. Don't steal gold on the way back — you're back in the game when you touch your side of the line.

GOLD IS SO HEAVY you can only carry one piece at a time.

IF YOU GET TAGGED WHILE CARRYING GOLD you are captured, but you get one last chance to throw the gold away. If your team gets it, they can try to get it to your side of the line. If the other team recaptures it, they put it in one of their bases.

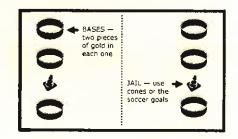
PUT CAPTURED OR RECAPTURED GOLD IN ANY OF YOUR BASES, but don't just pick up gold from one base to move it to another.

GUARD YOUR GOLD, but NOT by holding it, standing on it or standing in the base.

BASES ARE NOT A SAFE ZONE! They are just bases for the gold.

TAG WITH A BOPPER, not by throwing your bopper, tagging with your hands, carrying more than one bopper, or tagging the face or head. No tags above the neck!

USE TEAMWORK AND STRATEGY AND YOU WILL WIN!



"Strong Hold Adventures" Lake Aurora Ropes Courses Progression

Usage and Facilitators

Lake Aurora has four rope course experiences available to campers at various ages and progressions: the Challenge Course (low ropes), 30 ft Double Zipline with stairs, the Giant's Swing (50 ft high) and 40 ft Canopy High Ropes Challenge.

The chart below will explain at what age each experience is available and what time of the day it could be scheduled. Training is available and a must (prior to summer camp) for the Low ropes if it will be your program's objective.

tive to get every counselor group through the Low Ropes.

Program	Low Ropes	Double Zip	Canopy High Ropes Challenge	Swing			
L567		Up to two periods					
L678	Period I x 2 Facilitators Period II x 1 Facilitator	Up to two periods	One to two periods 2 Facilitators	Up to two periods			
MAC	Period I & II x 2 LA Facilitators + Choice of Low Ropes, Canopy, C						
Survival	1 evening x 2 LA Facilitators + 1 Choice of Low Ropes, Canopy OR Sw			Period I 1 Facilitator			
L912	Program Self led Get 2-3 Program staff trained prior to summer.	Morning hours x 2 LA Facilitators + 1 volunteer staff Period IV & V x 2 LA Facilitators + 1 volunteer staff Choice of Swing OR Zip OR Canopy & New addition to Canopy					
Aquatics	Program Self led Get 1-2 Program staff trained prior to summer.	1 Morning x 2 LA Facilitators + 1 volunteer staff Choice of Swing OR Zip OR Canopy					

22

For example... L678 using L.A. Facilitators, they can run two counselor groups through in Period I and one counselor group through Period II. If they want to run more counselors groups through the low ropes, the Program Director would need to recruit staff that would be willing to get trained on our Low Ropes course prior to summer camp. Call the camp to set up a training.

Laser Tag at Lake Aurora

Available starting with 567 programs and older. Optional sign up.

Programs 567 and up need to build a two hour block into their schedules for this program.

Normally a 2 hour morning block with swimming in the afternoon and a 2 hour afternoon block for those swimming in the morning.

- Referees required in all types of field play
- Signed waiver required for all players
- \$10 summer camp usage fee.



Lakeside Activity Matrix Completed by Activity Director Monday & turned in during dinner for entire week. One for each day evoluting Monday. for entire week. One for each day excluding Monday.

	9:45 am	10:45 am	2:00 pm	3:00 pm	4:00 pm	6:30 pm
AKE AUSON	Period 1	Period 2	Period 4	Period 5	Period 6	Period 8
Maple A						
Maple B						
Oak A						
Oak B						
Palm A						
Palm B						
Pine A						
Pine B						
Rose A						
Rose B						
Azalea A						
Azalea B						
Daisy A						
Daisy B						
Hibiscus A						
Hibiscus B						
Jasmine A						
Jasmine B						
Marigold A						
Marigold B						

5107 Grade - Morday

Completed by Activity Director Monday & turned in during dinner

Lakeside Activity Matrix for entire week. One for each day excluding Monday. 4:00 pm 6:30 pm 10:45 am 2:00 pm 9:45 am 3:00 pm Period 8 Period 4 Period 6 Period 2 Period 5 Period 1 Maple A PowerBoot Boating SWIM Maple B SOCIALCSSK Prove But BoatING Power Bust SocialIssu Oak A Bible 1 Power boot BOOTING jame Roun Oak B ARCHERY Bible 1 SWIM Palm A pall Bible 1 Archard Palm B SWIN 0) prcher Pine A SWIM DISCHOLF Basket 1 Pine B 5 WIM Power Boot SWIM Azalea A Power boot Azalea B SWIR Broting Soci Al Nature Daisy A SWIM Booting Roller Races SOCIAL SWIM Daisy B Bible 1 Nature Sou Al Archery Hibiscus A SWIM Poller Bres Bible 1 Group GAME SWIM Hibiscus B SOCIA! ISSNE Jasmine A SWIM Social TSSUE SOCIAL Jasmine B Puller Place Rose A SUCIA! SWIM Roller Race Rose B SWIM LAWOC - canteen

Choice sheets for camper groups available in camp office/Studio B based on camper age/progression options.

Completed by Activity Director Monday & turned in during dinner for

	Hillside Activity Matrix				entire week. One for each day excluding Monda			
मिलकासा क्याम	10:45 am Period 2	11:45 am Period 3	2:00 pm Period 4	3:00 pm Period 5	4:00 pm Period 6	5:00 pm Period 7		
Philip A	1 01100 2	1 chod 3	1 01100 4	1 chod 3	1 criod 0	renou /		
Philip B								
Andrew A								
Andrew B								
Simon A								
Simon B								
Bartholomew A								
Bartholomew B								
Thomas A								
Thomas B								

Choice sheets for camper groups available in camp office/Studio Sea based on camper age options.

	Hillside A	Activity N	latrix	ompleted by Activ	ity Director Morentire week. On		
	10:45 am	11:45 am	2:00 pm	3:00 pm	4:00 pm	5:00 pm	
प्रिक्षक संसक्ता विश्व	Period 2	Period 3	Period 4	Period 5	Period 6	Period 7	
Philip A							
Philip B							
Andrew A							
Andrew B							
Simon A							
Simon B							
Bartholomew A							
Bartholomew B							
Thomas A							
Thomas B							



SECTION 3:

CAMP FORMS

SOME MATERIALS ONLINE AND NOT PRINTED HERE

The following rules are sent to the campers in a slightly different format with their confirmation information. They have signed a pledge on their registration cards that they would abide by these rules.

This atmosphere acronym is explained on Sunday afternoon to the campers at orientation.

Rules for creating a good

A-T-M-O-S-P-H-E-R-E

1. ATTITUDE

Christian conduct and character are expected to be evident at all times. - This includes counselors.

2. TIME

You will be expected to follow the schedule and be on time. - Help counselors understand it is their responsibility to get campers to their activities & bells are not rung. Wear a watch!

3. MISSING

You will not be permitted to leave the grounds except for scheduled excursions. Counselors need to clear any off campus ventures with the Program Director.

4. ON AND OFF

Your dress should be of a modest nature. The standards of the world are not the standards of Lake Aurora. This especially includes swimsuits. -- Counselors/Program staff have the opportunity to teach modesty and can ask campers to change or put a dark colored T-shirt on. Counselors are expected to have modest dress as well. See Focus 6.

5. SICKNESS

All sickness and accidents must be reported to your counselor or camp nurse promptly. (Counselors should ensure that all medication is turned in and administered through the nurse.)

6. PROMOTION

Shirts and clothing promoting alcohol or tobacco products, with suggestive statements, grotesque scenes, or other graphics not consistent with a Christian environment may not be worn or displayed. This will include bumper stickers and signs on vehicles.-- Campers can be told to change - again, a teaching opportunity.

7. HEALTHY

Tobacco, alcoholic beverages, illegal drugs, and other such products are not permitted.

Camp staff has the right to search with proper procedures. Notify Dir. of Summer Programs.

8. EDUCATION

To aid in creating a good environment for learning, electronic equipment ("gameboys", Ipods, etc.) & wifi enabled electronics (Smart watches) should not be brought and if brought, will be confiscated for the duration of the program. -- Labeled & stored for safe keeping for program duration & then returned.

9. RIGHTS

While at camp your rights will be determined by The Golden Rule of Christ. Christianity is and always has been a religion that was based on one "denying ones self". This principle will affect what you say, what you do, what is expected out of you, and what you can expect out of others.

10. EMERGENCY

Telephone usage by campers will be for emergency use only. Campers should plan to communicate with their parents and friends by writing. -- Cell phones are NOT permitted & can be removed and stored for the duration of the program.



Lake Aurora High Five Contract 5 tips for creating a great camp atmosphere

Who doesn't love a high five? What better way to help celebrate campers experience and reinforce the positive lessons that campers have each day than a high five? As campers go through their day, even with 100's of other campers and counselors around, it is so important that each camper is challenged and then celebrated.

The High Five Contract takes this interaction between campers and counselors to a new level that allows us to keep the basics of camping in mind. *Safety First, Respect, Love, Try and Have Fun!*



Safety First!

1. Safety First - Always. In everything we do. While Lake Aurora's mission is to meet all campers where they are and lead them to Christ. We have no greater job each and every day than to ensure our campers physical and emotional safety.

Creating an environment where every child is recognized as a child of God and helping them see the beauty in themselves is the goal of every Lake Aurora program and should be the goal of every interaction between campers and counselors.

Add this philosophy to the risk management procedures we already have in place and we can create a safe place for kids to be themselves.



2. Respect - This is simply respecting the 3 P's. Person, privacy and property. Creating a place where campers are not only loved but respected as individuals AND as decision makers, we are able to have a maximum impact on those campers. Campers are also encouraged to respect each other. Campers should be free from bullying and peer pressure in a camp environment.

Respect!



3. Love - Love is the basis of our Faith. It is what Jesus showed in every interaction he had with people. Therefore, we should love all campers. Especially the ones that are hard to love. As we show love and acceptance to all campers equally, so will they reciprocate that love to one another.





4. Try - At Lake Aurora we always "challenge by choice". We use this phrase to allow campers to realize that anything risk they take is by choice and that we are here to simply support them. Getting campers out of their comfort zone allows them to build trust with others and with God.



5. Have Fun! - This is the most critical part of the High Five Contract. If the other 4 components are there, then this is the easy one. In an atmosphere where campers are safe, respected, loved and challenged, they can't help but enjoy every minute of their camp experience and then take that experience, along with the lessons they've learn, back home to impact their homes, schools and churches.



Have Fun!

Lakeside Campus WORKER ASSIGNMENT Sheet



Return to camp office no later than 2 weeks before program You may e-mail emmalee@lakeaurora.org



PROGRAM			DATE	
Administrative Team		Print Nan	Assign Housing	
Program Di	rector			
Asst. Progra	m Director			
Chaplain				
Activities Di	Activities Director			
Missionary				
bed with two twins. Beach	nside Villa has only be each dorm for counse	ped/bath. P.D. Apartment elors, support staff or depe	males or couples. Queen size bed in each room has a queen size bed and a pullout couch in indents. They will be "released" to campers on s.	ts living space.
COUNSELING TE	AM (grades 1-	3 use 1:5 ratio, gra	ndes 4-9 use 1:8, grades 10+ use	1:8)
Male Counselors	(g -11111		······ , ····· , g-······ = · · ···· ,	,
MAPLE	1			
	2		(3rd counselor only needed for	grades 1-3 for a 1:5 ratio)
OAK	1		(3rd counselor only needed for	1 126 15
				grades 1-3 for a 1:5 ratio)
PALM			(2-4	grades 1.3 for a 1.5 ratio)
			(Stu counstion only nected for	grades 1-3 for a 1.3 fatto)
PINE	_		(3rd counselor only needed for	grades 1-3 for a 1:5 ratio)
DOCE (DID				
			2	
Female Counselor				
AZALEA			(3rd counselor only needed for	grades 1-3 for a 1:5 ratio)
DAISY				
DAIST				grades 1-3 for a 1:5 ratio)
HIBISCUS				
mbiscos			(2nd councelor only needed for	grades 1-3 for a 1:5 ratio)
JASMINE				
UADMINE			(2nd soungalou only needed for	grades 1-3 for a 1:5 ratio)
MARIGOLI				
i i i i i i i i i i i i i i i i i i i			Could be used for extre femal	o Auvillary



2. Could be used for extra female Auxillary The camp office needs your housing assignments no later than two weeks before your program begins. You may e-mail (emmalee@lakeaurora.org).

Hillside Campus WORKER ASSIGNMENT Sheet



Return to camp office no later than 2 weeks before program You may e-mail emmalee@lakeaurora.org



PROGRAM DATE

ADMINISTRATIVE T	H). Z	ΔM
------------------	-------	----

The Hillside campus can be more flexible. This team can "wear more than one hat". It is advised to have at least 3 persons on the administrative team. This would include the Program Director and 2 other adults to carry the various roles of Director, Activity Director Chaplain Missionary Music etc.

Print Name	Assign Housing:
Program Director	
Asst. Program Director	
Chaplain	
Activity Director	
Missionary	
extra staff beds to campers and take half of Thomas A is used for auxiliary housing & James\John has a queen bed in the back be	
Philip Counselors - Cabin #1 (Boy	4 use 1:5 ratio, grades 4-9 use 1:8)
•	
2	(3rd counselor only needed for H234 for a 1:5 ratio)
Andrew Counselors - Cabin #2 (B	
•	
	(3rd counselor only needed for H234 for a 1:5 ratio)
Simon Counselors - Cabin #3 (Gir	
· ·	
	(3rd counselor only needed for H234 for a 1:5 ratio)
Bartholomew Counselors - Cabin	
1 2	(3rd counselor only needed for H234 for a 1:5 ratio)
1 2 Thomas A - Auxiliary Housing - 2	(3rd counselor only needed for H234 for a 1:5 ratio) bunk beds & 1 fullsize futon
Thomas A - Auxiliary Housing - 2 1	(3rd counselor only needed for H234 for a 1:5 ratio)

The camp office needs your housing assignments no later than two weeks before your program begins. You may e-mail (emmalee@lakeaurora.org).



Decision Cards...

Vital tool in providing follow-up for those making decisions.

Please note the following:

- ⇒Adult must complete card to ensure accuracy.
- ⇒ Chaplain or other Administrative team member should note contact information on back of card (i.e. left message, answering machine, no answer, etc.) including the date and time.

→ Once contact has been made, the name of the parent granting/denying permission should also be noted on the card.

Attention Chaplain:

The Chaplain should read Focus #5 ANNUALLY prior to the camp program to refresh their memory on procedures and policies regarding Life Decisions at camp.



Decision Card		haplain must write ation - not camper
Circle Program: Lakeside, Hillside, Camper Name		Grades
Mailing Address		
	STZ	Zip
M or F Birthdate//	Parent's Name:	
Home Ph:	Cell Ph:	
Home Church or church group car		
Type of Decision Made: Date of Baptism		
Date of immersion:	//	
O To be baptized at home Not Ready for baptism Permission Denied		
Rededication Life R Other	ecruit	
Name of person doing the counseli	ng:	
Name of person making contact w Note on back date/time of contact	ith parent: and response	
Office Use Only: Sent Baptismal Certificate _ Sent Camper Letter _ Sent Minister Letter _		

Reminder! - Check Out - Sign out for elementary programs serving groups 456 and younger.

Before a camper is released - signature must be gained from the person picking them up.

- •This will be done by **program staff at the campus meeting area** (Chapel or James/John) until 30 minutes passed pick up time (10:30 am/4:30 pm) at which time Lake Aurora staff will take over for the remaining campers.
- •The Yellow Checkout Gate card will still be in effect as a secondary safety check.

Camps Elementary H345 5	- ayo maio Attori	acc oign out			
	Last Name	First Name	ID#	Cabin	
	Ball	Dylan	54237	Philip A	
	Ball	Julian	54233	Andrew A	
	Banta	Cameron	14742	Philip B	
	Barbare	Max	50102	Andrew A	
	Castillo	Lucas	52712	Philip B	
	DeLong	Deacon	54202	Andrew A	1 1 1 1 1 1 1 1 1 1 1 1 1 1 1 1 1 1 1
	Dorsey	Samuel	54283	Andrew B	
	Fisk	Talyn	54201	Andrew A	37.35
	Ford	Joseph (CONNOR)	50074	Philip B	
	Gabrick	David	54142	Philip A	TOTAL STATE
	Godfrey	Wyatt	18027	Philip A	
	Grammas	Hunter	14181	Philip A	eth rate
	Harrington	Kaleb	49797	Philip B	
	Hotchkiss	Kerik	53071	Philip A	
	Johnson	Dylan	50292	Andrew A	
	Johnson	Vayle	50291	Andrew A	
	Kirchner	Anias	54594	Andrew B	
	Kirchner	Doron	54593	Philip B	W-11
	Meyer	Jacob	53487	Philip B	
	Mocherman	Clay	14419	Philip A	
	Owens	Brockton	16612	Andrew B	
	Sherman	Jared	29223	Philip B	RI SERVICE
	Smith	Larry	49775	Andrew A	
Combination Company of the Company o	Staniec	Payton	50176	Philip B	

^{*} Began with 2017 Summer





Food Service Requests

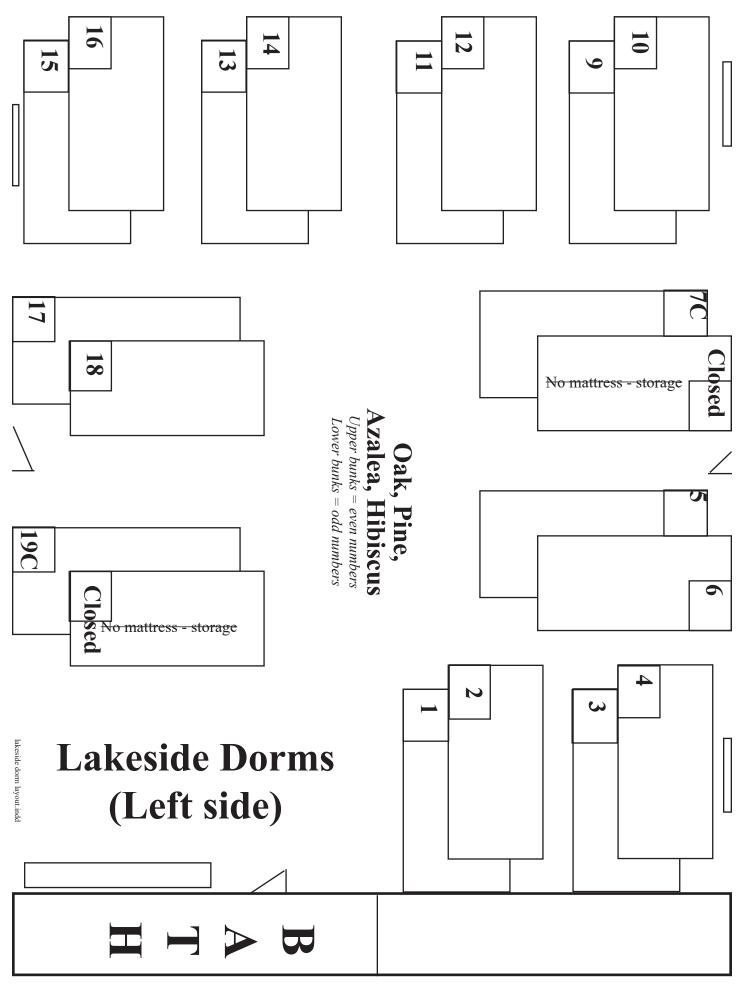
Please let the camp kitchen know in advance of your program (at least 2 weeks prior) what special needs or requests you have for the kitchen. This may be a banquet request, dorm treats for best dorm, picnic, etc. Any questions can be emailed to Liz Kretzer at Liz@lakeaurora.org. Meals can be a great continuation of your themes. Ask how it can be enhanced. Some limitations based on "progression of camper experiences" and/or budget.

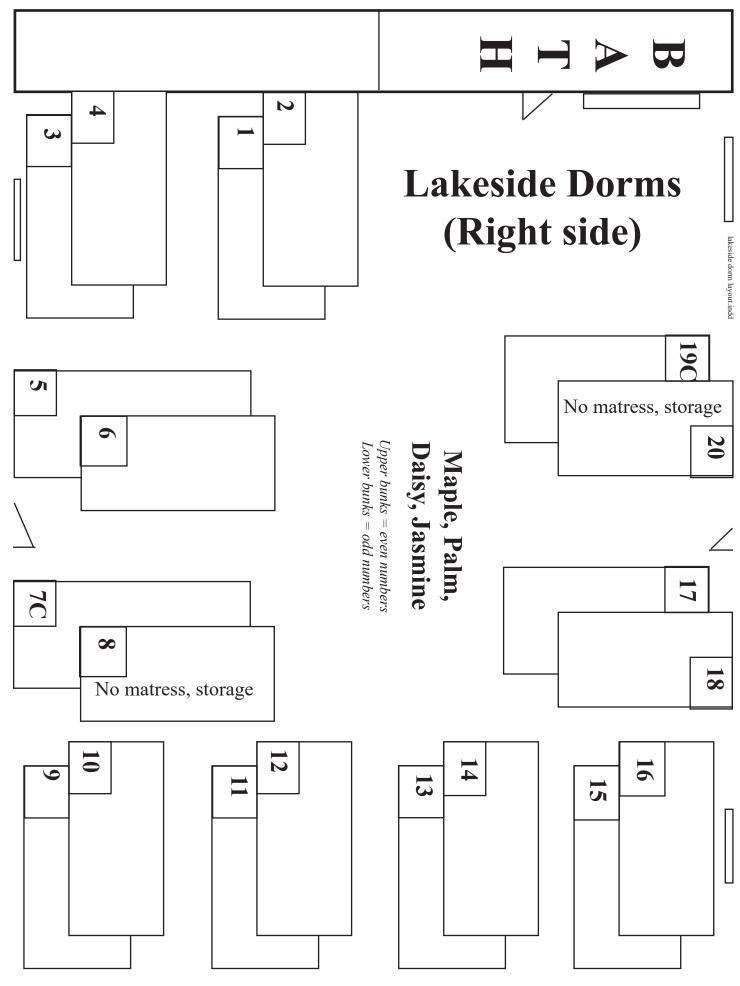
se also note any special medical health needs regarding food that staff/c	ounselors may have.
Meal Time Shifts	
Breakfast	
Lakeside/Life Exped 7:45	Hillside - 8:30
Lunch	
Lakeside - 12:00	Hillside - 12:45
Dinner	

Lakeside - 5:30

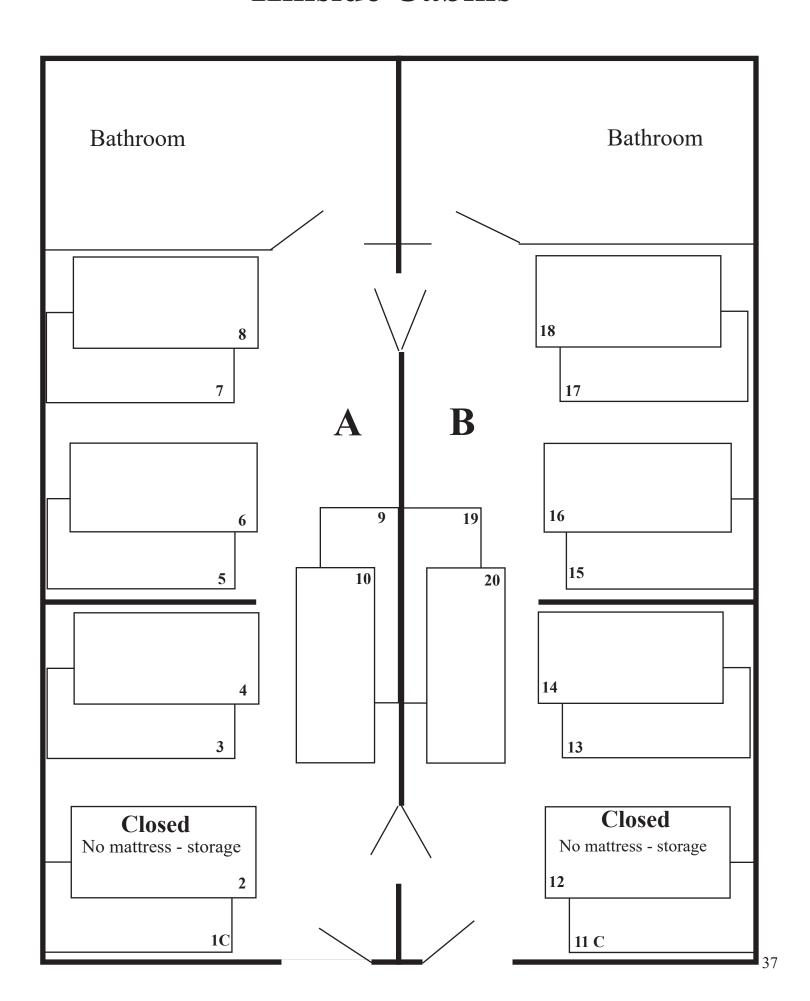
Program Name: Date of Camp Week: Program Director's Name: Special Meal Requests:(i.e. theme meals, banquet, picnics, etc.)_____ Other food items needed for this camp program: (i.e. S'mores, ice cream, best dorm awards, etc.)

Hillside/Life Exp. - 6:30





Hillside Cabins





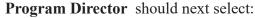
SECTION 4:

STAFFING SCREENING

SCREENING MATERIALS ONLINE

Recruiting a Lakeside Team

Lake Aurora selects Program Director



⇒ 3 Volunteers for the Basic Administrative Team.... (See Focus #1)

Asst. PD - Assists the PD & be the primary coach & encourager of counselors Activity Director - Organize daily activities, & coordinate & support counselor schedules Chaplain - Will preach, teach, coach counselors, counsel campers with spiritual decisions

□ 2-5 volunteers for Optional Additional Administrative Team (See Focus #1)

Worship Leader/Team

Teachers... (If counselors will not be teaching Small Group Bible Study)

Missionary

Team is responsible for training the Counselors... using "Focus Series" #1-#7, Protocols for ministering to campers, Recommended Reading resources, time on campus.

To aid in recruitment, select your administrative team first and let them help recruit counselors.

The camp receives notice and applications from individuals and parents wishing to work in programs. We will forward their application to you but we are still counting on you and/or your team to screen volunteers for suitability by checking references on those you do not personally know. Some churches require someone from their church attend with any youth attending. Please try to accommodate this philosophy.

⇒ 18 Counselors needed for programs L345 and up (See Focus #2 for qualifications)

8 Male counselors

10 Female counselors

(L123 is limited to 75 campers - 1 counselor for every 5 campers)

Paperwork needed on each volunteer including workers under 18. Yearly online volunteer worker application required. Screening expires after 5 years. Check status with camp office.

New counselors or volunteers not in attendance last summer must turn in all of the following...

- 1) Lake Aurora ONLINE Worker Application includes health form
- 2) Completed DIGITAL Fingerprinting (AHCA DCF Clearinghouse)
- 3) Affidavit of Good Moral Character
- 4) FDLE Request form completed for submission (Online form)
- 5) Copy of Driver's License

Assign to Housing units and counselor groups using "Worker Assignment" Sheet...

Counselors who are bringing dependents or need to have specific campers (including their own child) in their dorm/counselor group, need to submit those camper names to the camp office 3 days prior to the program beginning!!! VERY IMPORTANT!

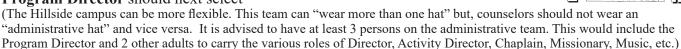
Each Dorm is reserved 2 counselor beds and 2 auxiliary staff beds. If you do not use the auxiliary beds we will release them for camper beds. The registration department will call you if the program is filling to that point.

Once we receive your housing assignments we will not switch counselors from dorms or A/B groups. If requests to switch are made from counselors, clearance will need to come from you, the P.D.

Recruiting a Hillside Team

Lake Aurora selects Program Director

Program Director should next select



Chaplain

1-2 Volunteers for the Basic Administrative Team.... (See Focus #1)

Asst. PD Activity Director

1-2 volunteers for Optional Additional Administrative Team

WorshipLeader/Team

Teachers... (If counselors will not be teaching Small Group Bible Study)

Missionary

Team is responsible for training the Counselors... using "Focus Series" #1-#7, Recommended Reading resources, time on campus.

To aid in recruitment, select your administrative team first and let them help recruit counselors.

The camp receives notice and applications from individuals and parents wishing to work in programs. We will forward their application to you but we are still counting on you and/or your team to screen volunteers for suitability by checking references on those you do not personally know. Some churches require someone from their church attend with any youth attending. Please try to accommodate this philosophy.

9-10 Counselors needed for programs H456 and up (See Focus #2)

- 4-5 Male counselors (dependent of gender split of campers)
- 4-5 Female counselors

(12-14 Counselors needed for H234s) 1:5 ratio = 3 counselor groups per cabin

Paperwork needed on each volunteer including workers under 18. Yearly online volunteer worker application required. Screening expires after 5 years. Check status with camp office.

New counselors or volunteers not in attendance last summer must turn in all of the following...

- 1) Lake Aurora ONLINE Worker Application includes health form
- 2) Completed DIGITAL Fingerprinting (AHCA DCF Clearinghouse)
- 3) Affidavit of Good Moral Character
- 4) FDLE Request form completed for submission (Online form)
- 5) Copy of Driver's License

Assign to Housing units and counselor groups using "Worker Assignment" Sheet...

Counselors who are bringing dependents or need to have specific campers (including their own child) in their dorm/counselor group, need to submit those camper names to the camp office 3 days prior to the program beginning!!! VERY IMPORTANT!!

Each Dorm is reserved 2 counselor beds and 2 auxiliary staff beds. If you do not use the auxiliary beds we will release them for camper beds. The registration department will call you if the program is filling to that point.

Once we receive your housing assignments we will not switch counselors from dorms or A/B groups. **If requests are made from counselors,** clearance will need to come from you, the P.D.

ONLINE WORKER PAPERWORK ACCESSIBLE AT

REGISTER.LAKEAURORA.ORG/HR

All summer volunteers will need to create a login unless they already have a Lake Aurora login from previous summers or used when registering campers as a parent or leader.

Once logged in, click "apply now" and choose "2025 Summer Camp Volunteers"

The entire paperwork process other than fingerprints and the Affidavit of Good Moral Character is done through this site.

PLEASE NOTE: All volunteers, even returning workers, must fill out the online volunteer paperwork. If volunteers filled out the online paperwork last year, everything will be autocompleted and only needs to be updated. Look for current year application.

Once the online worker paperwork has been filled out, the applicant will receive an email with directions to complete the background screening including fingerprinting. If you are unsure of your background screening status, pleae contact us at info@lakeaurora.org.

Core training for the Focus Series is REQUIRED of all workers. Make sure returning workers read over the information each year to refresh their memory. Especially in the areas of counseling, discipline and spiritual decisions. 2023 Protocols for ministering to campers is REQUIRED reading.

Fingerprinting is REQUIRED PRIOR to being in contact with children. Even counselors 16-17 years old.

Exception to fingerprinting-

- Public school teachers with a letter submitted to camp on official letter head that they are in good standing.
- Prior Fingerprint through DCF/AHCA names submitted through clearinghouse to verify.
 Most child care agencies and medical staff are in this Clearinghouse and we can access
 their prints if they complete the Clearinghouse forms.

Click here for Training Page and required Focus Reading.